

Common questions

O Is the injection painful?

It might hurt a little. Letting the Nucala pen come to room temperature for 30 minutes before your injection should help minimise any discomfort.

Should I change my injection site every month?

It can be helpful to change the site, to minimise the chances of scarring.

Why do I need to inject within 5 minutes of removing the clear needle cap?

This prevents the medicine from drying in the needle. It could affect how much medicine you get.

What happens if I lift the pen before the second click, the stopper has stopped moving, or the inspection window is not filled with the yellow indicator?

If this happens, you may not have received your full dose. Contact GSK for more information on 0800 808 500.

What happens if a dose of Nucala is missed?

You or your caregiver should inject the next dose of Nucala as soon as you remember. If you do not notice that you have missed a dose until it is already time for your next dose, then just inject the next dose as planned. If your Nucala pen has been out of the refrigerator for more than 7 days, you should throw it away. If you are not sure what to do ask your doctor, pharmacist or nurse.

We're here for you along the way

Self-injecting becomes easy with a bit of practice and patience – and sometimes a bit of support. We can help guide you.



Contact GSK for more information

at 0800 808 500 if any of the below occur:

- If the security seal on the carton
 If the medicine is cloudy or is broken
 - discoloured, or has particles
- If the pen looks damaged
- If you need help with your injection

We're here to help you



Scan this QR code with your phone camera to be taken directly to an instruction video, covering step by step instructions on how to use Nucala Pre-filled pen.

TAPS DA2301VL-PM-NZ-MPL-PINF-210001 Date of Approval: April 2023 Date of Expiry: April 2025





Instructions for use for

your pre-filled pen

This item is intended for patients who have been prescribed Nucala in the pre-filled pen.

For full information, please refer to the patient information leaflet that came with the Nucala carton.

Always read the patient information leaflet before taking this medicine. If you have any questions

speak to your doctor, nurse or pharmacist.

Before you start, have the following ready:



speak to your doctor, nurse or pharmacist.

Let's go over the proper way to store your pen

- Keep it refrigerated until 30 minutes before use
- Keep it in the carton to protect from light
- Don't freeze or shake it
- Keep it away from heat
- If needed, you can keep the unopened carton out of the refrigerator, at no more than 30°C, for up to 7 days
- Keep it out of the reach and sight of children

Things to remember

Do not use the pen more than once. **Do not** share the pen with Throw away the pen according to local requirements after your injection.


other people.

Do not use the pen if it was dropped **Do not** use if the expiry date or looks damaged.

has passed.

Keep Nucala and all medicines out of the reach of children





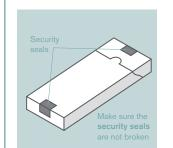




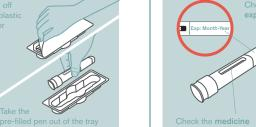


(2) Inject

1. Take out your pre-filled pen



- Take the carton out of the refrigerator. Check the security seals are not broken.
- Remove the tray from the carton.
- Peel the film cover from the trav.
- Holding the middle of the pen, carefully take it out of the tray.



Place the pen on a clean, flat surface, away from direct sunlight and out of the reach of children.

Do not remove the clear

needle cap at this stage.

Do not use the pen if the security seal on the carton is broken. yellow to pale brown.

> It is normal to see one or more air bubbles.

> > Wait 30 minutes (and no more than 8 hours) before use.

2. Inspect and allow to reach room temperature



Check the expiry date on the label of the pen.

Look in the inspection window to check that the liquid is clear (free from cloudiness or particles) and colourless or pale

8 hours.

Do not use if the expiry date has passed.

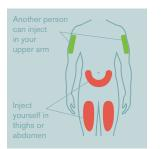
Do not warm your pen in a microwave, hot water or direct sunlight.

> Do not inject if the solution looks cloudy or discoloured, or has particles.

Do not use the pen if it has been left out of the carton for more than

Do not remove the needle cap during this step.

3. Choose your injection site



You can inject Nucala into your thighs or abdomen.

If someone else gives you the injection, they can also use your upper arm.

Do not inject where your skin is bruised, tender. red or hard.

Do not inject within 5 cm of your navel (belly button).

4. Clean your injection site



Wash your hands with soap and water.

your injection.

Clean your injection site by wiping your skin with an alcohol wipe and allowing the skin to air dry.

Do not touch your injection site again until you have finished

Do not touch the yellow needle guard with your fingers. This could activate the pen too soon and may cause a needle injury.

Do not put the needle cap back onto the pen, as it may accidentally start the injection.

6. Start your clear needle cap | injection



5. Remove the

- Remove the clear needle cap from the pen by pulling it straight off.
- Do not worry if you see a drop of medicine at the end of the needle. This is normal. Place the pen straight onto
- Inject straight after removing the needle cap, and always within 5 minutes.

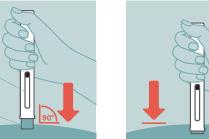
Hold the pen with its

inspection window facing

see it, and with the yellow

needle guard facing down.

towards you, so you can



Do not lift the pen from vour skin at this step as that may mean you don't get your full dose of medicine. Your injection may take up to 15 seconds

(see Step 8), and start

again with a new pen.

to complete.

- vour injection site with the yellow needle guard flat Do not use the pen if on the surface of your skin. the vellow needle quard as shown. doesn't slide up as described. Dispose of it
- To start your injection, push the pen all the way down and keep it held down against your skin. This will make the yellow needle guard slide up into the pen.
- You should hear the first "click" to tell you your injection has started.
 - The yellow indicator will move down through the inspection window as you receive your dose

7. Hold the pen in place to complete your injection



Continue to hold the pen down until you hear the second "click", and the stopper and yellow indicator have stopped moving and fill the inspection window.

- If you do **not** hear the second click:
- window is filled with the vellow indicator
- the pen down for another 15 seconds to make sure the injection is complete



- You may notice a small
- Continue to hold the pen in place while you count to 5. Then lift the pen away from your skin.
- Check that the inspection
- If you are not sure, hold

used pen



- Do not lift the pen until you are sure you have completed your injection.
- drop of blood at the injection site. This is normal. Press a cotton ball or gauze on the area for a few moments if necessary

Do not rub your injection site.

8. Dispose of the

and needle cap according to

local requirements. Ask your

Keep your sharps bin out of

doctor or pharmacist

the reach of children.

for advice if necessary.

Dispose



10 people): Headache Common side effects (up to 1 in 10 people): Dispose of the used pen

lower back)

- Chest infection symptoms of which may
- Urinary tract infection (blood in urination. painful and frequent urination, fever, pain in
- Upper abdominal pain (stomach pain or discomfort in the upper area of the stomach) Information on 0800 808 500.
- Fever (high temperature).

Chest tightness, cough, wheezing or

Drop in blood pressure (fainting, dizziness,

difficulty breathing

feeling lightheaded)

parts of the body

Rash, itching, hives or redness on the skin Stomach pain or discomfort

- Vomitina
- Swelling of the face, lips, tongue or other

What possible side effects might I get? Like all medication, Nucala can cause side effects, although not everybody gets them. The side effects caused by Nucala are usually mild to moderate but can occasionally be serious. Do not use NUCALA if you are allergic to mepolizumab or any of the other ingredients of this medicine.

Allergic reactions

Allergic or allergic-like events often occur within minutes to hours after the medicine is administered, but in some instances symptoms can have a delayed onset of up to several days. Some of the symptoms of an allergic reaction may include:

Other side effects include: Very common side effects (more than 1 in Eczema (itchy red patches on the skin)

Injection site reaction (pain, redness, swelling, itching, burning sensation of the

- Back pain
- include cough and fever (high temperature) Pharyngitis (sore throat)
 - Nasal congestion (stuffy nose)

You can help by reporting any side effects you may get. Adverse event with GlaxoSmithKline products should be reported to GSK Medical

skin near where the injection was given)

Registered uses and safety information

Nucala (mepolizumab 100 mg) is a Prescription Medicine, professional or get emergency help immediately if you have available as a 100 mg powder for injection (100 mg/mL any of the following symptoms of an allergic reaction: swelling after reconstitution) and as a 100 mg/mL pre-filled pen of your face, mouth, and tongue, breathing problems, fainting, (auto-injector). Nucala is used as an add-on treatment for; dizziness, feeling light-headed (low blood pressure), rash severe eosinophilic asthma in patients 12 years and over, or hives. Side effects: headache, injection site reactions severe chronic rhinosinusitis with nasal polyps (CRSwNP) (pain, redness, swelling, itching, or a burning feeling at the with an inadequate response to intranasal corticosteroids injection site), back pain, and fatigue. Serious side effects in adult patients 18 years and older, relapsing or refractory may include allergic (hypersensitivity) reactions, including Eosinophilic Granulomatosis with Polyangiitis (EGPA) in adult anaphylaxis. Serious allergic reactions can happen after you patients aged 18 years and over, and in adult patients with get your injection of Nucala. Allergic reactions can sometimes inadequately controlled hypereosinophilic syndrome (HES) happen hours or days after you get a dose of Nucala. Herpes without an identifiable non-haematologic secondary cause. zoster infections that can cause shingles have happened in Nucala is given by injection under your skin (subcutaneous). people who received Nucala. If symptoms continue or Nucala is fully funded for severe eosinophilic asthma you have side effects, see your doctor, pharmacist or only; Special Authority criteria apply. Use strictly as health care professional. For more information, see Nucala directed. Nucala has risks and benefits. Do not stop Consumer Medicine Information at www.medsafe.govt.nz. Ask taking your other asthma medications including your doctor if Nucala is right for you. Normal doctor's charges inhaled and /or oral steroid asthma medications. Tell apply. Trademarks are owned by or licensed to the GSK group your doctor if: you have a parasitic (helminth) infection; of companies. ©2023 GSK group companies or its licensor. you are taking prescription and over-the-counter medicines, Marketed by GlaxoSmithKline NZ Limited. Auckland. Adverse vitamins, and herbal supplements; you are pregnant or events involving GlaxoSmithKline products should be

plan to become pregnant; you are breastfeeding or plan to reported to GSK Medical Information on 0800 808 500. breastfeed. Nucala does not treat acute asthma symptoms, TAPS DA2301VL-PM-NZ-MPL-PINF-210001 Date of such as sudden asthma attack. Tell your healthcare Approval: April 2023 Date of Expiry: April 2025